





















## Features

- Constant Voltage + Constant Current mode output
- Metal housing with class I design
- IP67 / IP65 rating for indoor or outdoor installations
- · Function options: output adjustable via potentiometer; 3 in 1 dimming
- Typical lifetime > 62000 hours
- 7 years warranty

# Applications

- LED street lighting
- LED high-bay lighting
- Parking space lighting
- · LED fishing lamp
- LED greenhouse lighting
- Type "HL" for use in Class I, Division 2 hazardous (Classified) location.

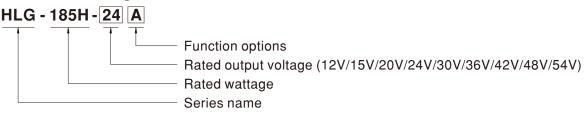
#### GTIN CODE

MW Search: https://www.meanwell.com/serviceGTIN.aspx

# Description

HLG-185H series is a 185W AC/DC LED driver featuring the dual mode constant voltage and constant current output. HLG-185H operates from 90 ~ 305VAC and offers models with different rated voltage ranging between 12V and 54V. Thanks to the high efficiency up to 94%, with the fanless design, the entire series is able to operate for  $-40^{\circ}\text{C} \sim +90^{\circ}\text{C}$  case temperature under free air convection. The design of metal housing and IP67/IP65 ingress protection level allows this series to fit both indoor and outdoor applications. HLG-185H is equipped with various function options, such as dimming methodologies, so as to provide the optimal design flexibility for LED lighting system.

# Model Encoding



Type	IP Level	Function	Note
Blank	IP67	Io and Vo fixed	In Stock
Α	IP65	Io and Vo adjustable through built-in potentiometer	In Stock
В	IP67	3 in 1 dimming function (1~10VDC, 10V PWM signal and resistance)	In Stock
AB	IP65	Io and Vo adjustable through built-in potentiometer & 3 in 1 dimming function (1~10Vdc, 10V PWM signal and resistance)	In Stock
D	IP67	Timer dimming function, contact MEAN WELL for details(safety pending).	By request

# 185W Constant Voltage + Constant Current LED Driver

# HLG-185H series

#### **SPECIFICATION**

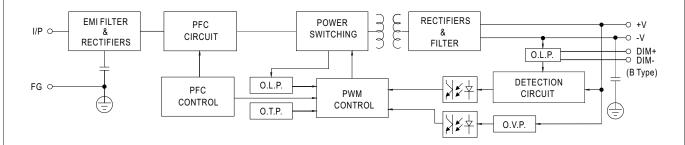
MODEL		HLG-185H-12	HLG-185H-15	HLG-185H-20	HLG-185H-24	HLG-185H-30	HLG-185H-36	HLG-185H-42	HLG-185H-48	HLG-185H-54	
DC VOLTAGE		12V	15V	20V	24V	30V	36V	42V	48V	54V	
	CONSTANT CURRENT REGION Note.4			7.5 ~ 15V	10 ~ 20V	12 ~ 24V	15 ~ 30V	18 ~ 36V	21 ~ 42V	24 ~ 48V	27 ~ 54V
	RATED CURRENT	•	13A	11.5A	9.3A	7.8A	6.2A	5.2A	4.4A	3.9A	3.45A
	RATED POWER			172.5W	186W	187.2W	186W	187.2W	184.8W	187.2W	186.3W
	RIPPLE & NOISE (	max.) Note.2	150mVp-p	150mVp-p	150mVp-p	150mVp-p	200mVp-p	200mVp-p	200mVp-p	200mVp-p	200mVp-p
	.,		Adjustable for A/AB-Type only (via built-in potentiometer)								
	VOLTAGE ADJ. RA	ANGE	10.8 ~ 13.5V		17 ~ 22V	22 ~ 27V	27 ~ 33V	33 ~ 40V	38 ~ 46V	43 ~ 53V	49 ~ 58V
DUTPUT			Adjustable fo	r A/AB-Type o	nly (via built-ir	n potentiomete	er)		1		
	CURRENT ADJ. RANGE		6.5 ~ 13A	5.75 ~ 11.5A	4.65 ~ 9.3A	3.9 ~ 7.8A	3.1 ~ 6.2A	2.6 ~ 5.2A	2.2 ~ 4.4A	1.95 ~ 3.9A	1.72 ~ 3.45
	VOLTAGE TOLERANCE Note.3		±2.5%	±2.0%	±1.0%	±1.0%	±1.0%	±1.0%	±1.0%	±1.0%	±1.0%
	LINE REGULATION		±0.5%	±0.5%	±0.5%	±0.5%	±0.5%	±0.5%	±0.5%	±0.5%	±0.5%
	LOAD REGULATION	ON	±2.0%	±1.5%	±1.0%	±0.5%	±0.5%	±0.5%	±0.5%	±0.5%	±0.5%
	SETUP, RISE TIME	E Note.6	1000ms,200r	ns/115VAC	500ms,200ms	3/230VAC					
	HOLD UP TIME (T		16ms / 115VAC, 230VAC								
	11025 01 111112 (1361)		90 ~ 305VAC 127 ~ 431VDC								
	VOLTAGE RANGE	Note.5	(Please refer to "STATIC CHARACTERISTIC" section)								
	FREQUENCY RAN	IGE	47 ~ 63Hz								
			PF≥0.98/115VAC, PF≥0.95/230VAC, PF≥0.92/277VAC @ full load								
	POWER FACTOR	(Typ.)	(Please refer to "POWER FACTOR (PF) CHARACTERISTIC" section)								
			THD< 20% (@ load≥50% / 115VAC,230VAC; @ load≥75% / 277VAC)								
INPUT	TOTAL HARMONIC	DISTORTION	(Please refer to "TOTAL HARMONIC DISTORTION (THD)" section)								
	EFFICIENCY (Typ	1	91.5%	92%	93%	93.5%	93.5%	93.5%	94%	94%	94%
	AC CURRENT	12V	1.8A / 115VA			.7A / 277VAC	00.070	00.070	0470	0470	0470
	(Typ.)	15V ~ 54V	2.1A / 115VA			.8A / 277VAC					
	INRUSH CURREN		2.1A / 115VAC 0.9A / 230VAC 0.8A / 277VAC COLD START 65A(twidth=445µs measured at 50% Ipeak) at 230VAC; Per NEMA 410								
	MAX. No. of PSUs		OCLO OTTACT OUT AMOUNT TO JUST THE GOULET AL OUT IN DEAK J AL 200 VIVO, I TO INLIVIN TO								
	CIRCUIT BREAKE		4 units (circuit breaker of type B) / 7 units (circuit breaker of type C) at 230VAC								
	LEAKAGE CURRE		<0.75mA / 277VAC								
	LEARAGE CORRECT		95 ~ 108%								
	OVER CURRENT		Constant current limiting, recovers automatically after fault condition is removed								
	SHORT CIRCUIT		Constant current limiting, recovers automatically after fault condition is removed  Constant current limiting, recovers automatically after fault condition is removed								
PROTECTION	OHORI OHOOII		14 ~ 17V $  18 \sim 21V   23 \sim 27V   28 \sim 34V   34 \sim 38V   41 \sim 46V   47 \sim 53V   54 \sim 63V   59 \sim 65V$								
FROILCHON	OVER VOLTAGE							71 707	11 001	04 001	00 001
	OVED TEMPEDAT	TIDE Note 0	Shut down o/p voltage with auto-recovery or re-power on to recovery  Shut down o/p voltage, recovers automatically after temperature goes down								
	OVER TEMPERATURE Note.9		Tcase= -40 ~ +90°C (Please refer to "OUTPUT LOAD vs TEMPERATURE" section)								
	WORKING TEMP.	n	Tcase= +90°C								
ENVIRONMENT	MAX. CASE TEMP										
INVIKUNWENI			20 ~ 95% RH non-condensing								
	STORAGE TEMP., HUMIDITY		-40 ~ +80°C, 10 ~ 95% RH ±0.03%°C (0 ~ 60°C)								
	TEMP. COEFFICIENT		10 ~ 500Hz, 5G 12min./1cycle, period for 72min. each along X, Y, Z axes								
VIBRATION											
	SAFETY STANDA	SAFETY STANDARDS		UL8750(type"HL"), CSA C22.2 No. 250.0-08; BS EN/EN 61347-1, BS EN/EN 61347-2-13, AS/NZS 61347-1(except for AB-type), AS/NZS 61347-2-13(except for AB-type) independent; GB19510.1, GB19510.14 (except for D-type); IP65 or IP67; J61347-1,							
	ONI ETT OTRIBURIDO		J61347-2-13(except for D-type), EAC TP TC 004, KC61347-1, KC61347-2-13(except for D-type) approved								
SAFETY &	WITHSTAND VOLTAGE		I/P-O/P:3.75KVAC I/P-FG:2KVAC O/P-FG:1.5KVAC								
EMC	ISOLATION RESISTANCE		I/P-O/P, I/P-FG, O/P-FG:100M Ohms / 500VDC / 25°C / 70% RH								
LINO	EMC EMISSION		Compliance to BS EN/EN55015, BS EN/EN55032 (CISPR32) Class B, BS EN/EN61000-3-2 Class C (@ load ≥ 50%); BS EN/EN61000-3-3,GB/T 17743, GB17625.1(except for D-type),EAC TP TC 020, KSC 9815(except for D-type)								
	EMC IMMUNITY		Compliance to BS EN/EN61000-4-2,3,4,5,6,8,11, BS EN/EN61547, BS EN/EN55024, light industry level (surge immunity Line-Earth 4KV, Line-Line 2KV),EAC TP TC 020, KSC 9547(except for D-type)								
	MTBF		2184.8K hrs min. Telcordia SR-332 (Bellcore); 197.3K hrs min. MIL-HDBK-217F (25°C)								
OTHERS			228*68*38.8mm (L*W*H)								
	PACKING		1.15Kg; 12pcs/14.8Kg/0.8CUFT								
IOTE	All parameters N	OT specially				ted current and	25°C of ambie	ent temperature			
NOTE	All parameters N     Ripple & noise a										

- 2. Ripple & noise are measured at 20MHz of bandwidth by using a 12" twisted pair-wire terminated with a 0.1uf & 47uf parallel capacitor
- 3. Tolerance : includes set up tolerance, line regulation and load regulation.
- 4. Please refer to "DRIVING METHODS OF LED MODULE".
- 5. De-rating may be needed under low input voltages. Please refer to "STATIC CHARACTERISTIC" sections for details.
- 6. Length of set up time is measured at first cold start. Turning ON/OFF the driver may lead to increase of the set up time.
- 7. The driver is considered as a component that will be operated in combination with final equipment. Since EMC performance will be affected by the complete installation, the final equipment manufacturers must re-qualify EMC Directive on the complete installation again.

  (as available on https://www.meanwell.com//Upload/PDF/EMI\_statement\_en.pdf)
- 8. To fulfill requirements of the latest ErP regulation for lighting fixtures, this LED driver can only be used behind a switch without permanently connected to the mains.
- 9. For OTP which triggered at light load/no load condition, proceed AC repower on to recovery.
- 10. This series meets the typical life expectancy of >62,000 hours of operation when Tcase, particularly (to point (or TMP, per DLC), is about 75 °C or less.
- 11. Please refer to the warranty statement on MEAN WELL's website at http://www.meanwell.com.
- 12. The ambient temperature derating of 3.5°C/1000m with fanless models and of 5°C/1000m with fan models for operating altitude higher than 2000m(6500ft).
- 13. For any application note and IP water proof function installation caution, please refer our user manual before using. https://www.meanwell.com/Upload/PDF/LED\_EN.pdf
- 14. For A/AB type need to consider build in using to comply with Type HL application.
- X Product Liability Disclaimer: For detailed information, please refer to https://www.meanwell.com/serviceDisclaimer.aspx

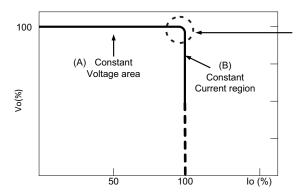
# ■ BLOCK DIAGRAM

Fosc: 100KHz



## ■ DRIVING METHODS OF LED MODULE

※ This series is able to work in either Constant Current mode (a direct drive way) or Constant Voltage mode (usually through additional DC/DC driver) to drive the LEDs.



Typical output current normalized by rated current (%)

In the constant current region, the highest voltage at the output of the driver depends on the configuration of the end systems.

Should there be any compatibility issues, please contact MEAN WELL.

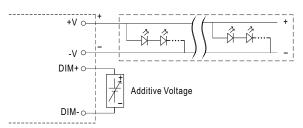


# ■ DIMMING OPERATION



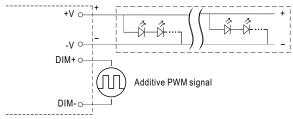
#### imes 3 in 1 dimming function (for B/AB-Type)

- Output constant current level can be adjusted by applying one of the three methodologies between DIM+ and DIM-:
  - 1 ~ 10VDC, or 10V PWM signal or resistance.
- Direct connecting to LEDs is suggested. It is not suitable to be used with additional drivers.
- Dimming source current from power supply: 100μA (typ.)
- $\bigcirc$  Applying additive 1 ~ 10VDC



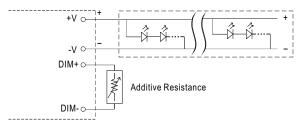
"DO NOT connect "DIM- to -V"

O Applying additive 10V PWM signal (frequency range 100Hz ~ 3KHz):

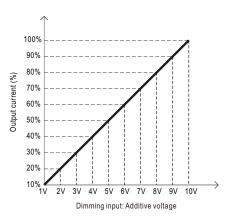


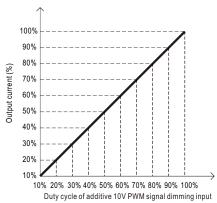
"DO NOT connect "DIM- to -V"

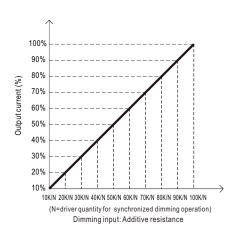
O Applying additive resistance:



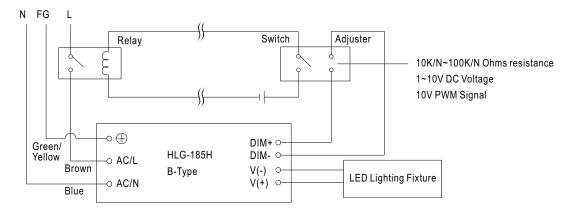
"DO NOT connect "DIM- to -V"





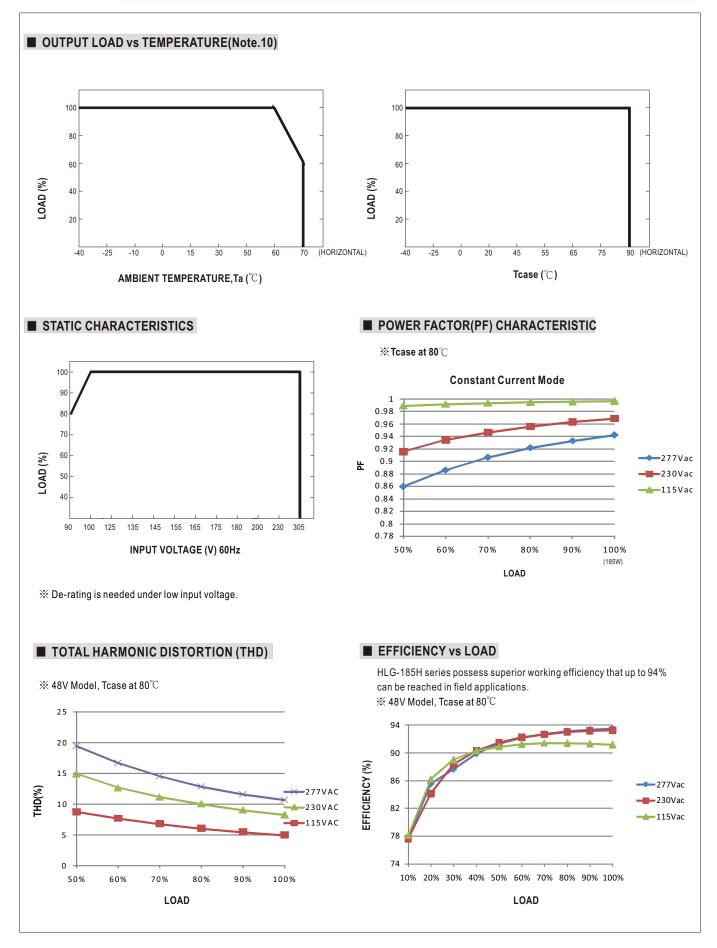


Note: In the case of turning the lighting fixture down to 0% brightness, please refer to the configuration as follow, or please contact MEAN WELL for other options.



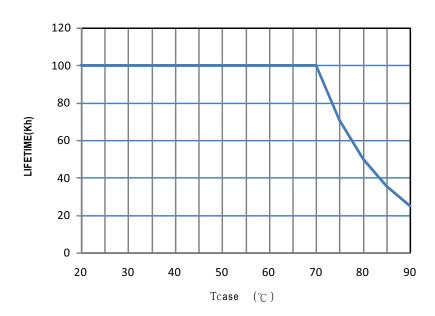
Using a switch and relay can turn ON/OFF the lighting fixture.



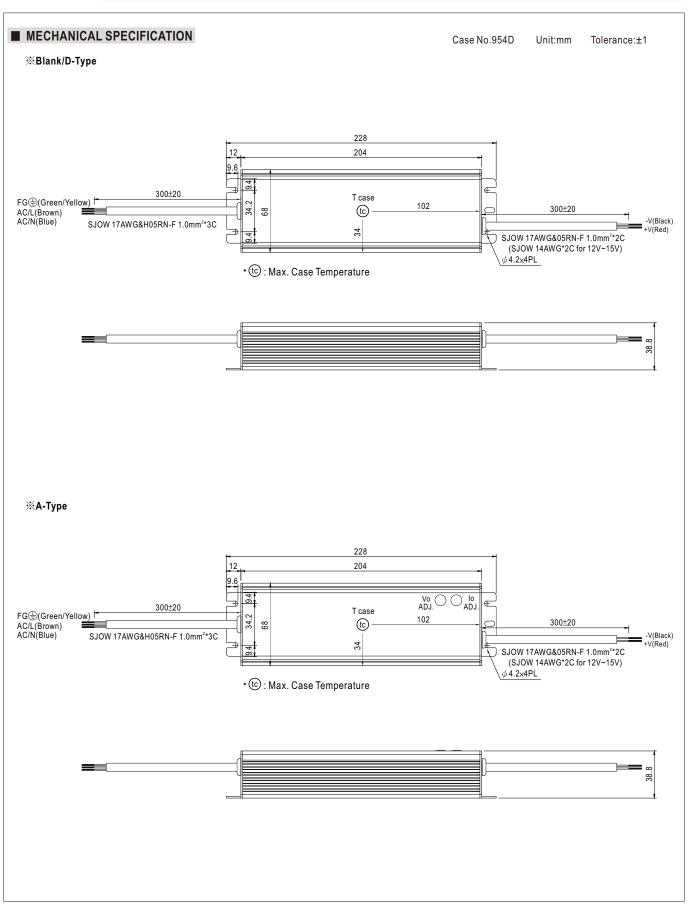




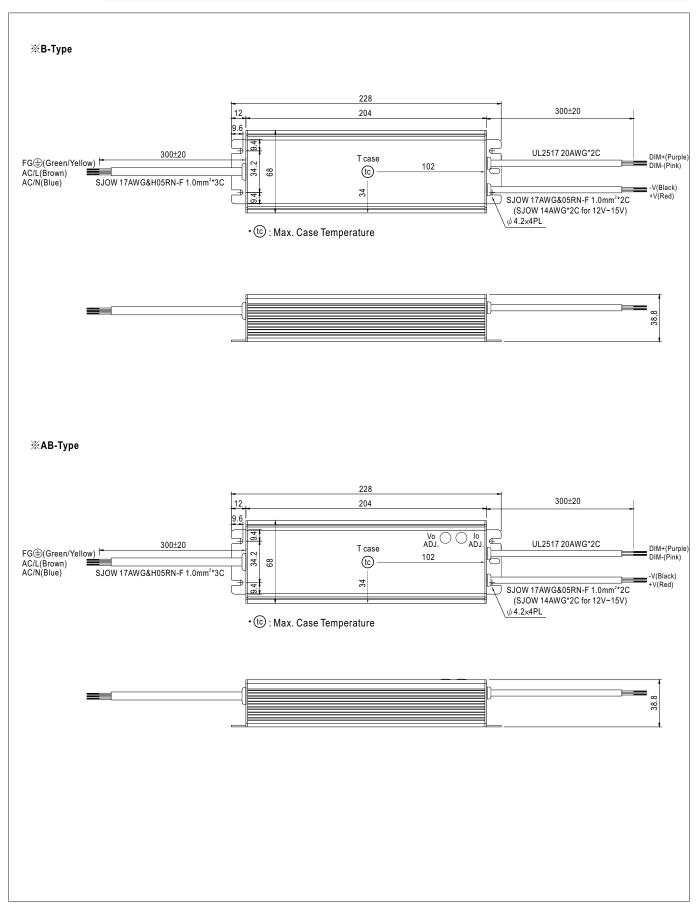
# ■ LIFE TIME









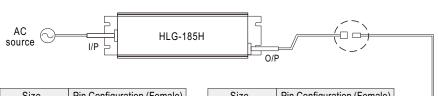




## ■ WATERPROOF CONNECTION

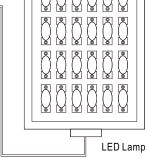
#### Waterproof connector

 $Water proof connector can be assembled on the output cable of HLG-185H \ to operate in \ dry/wet/damp \ or outdoor \ environment.$ 

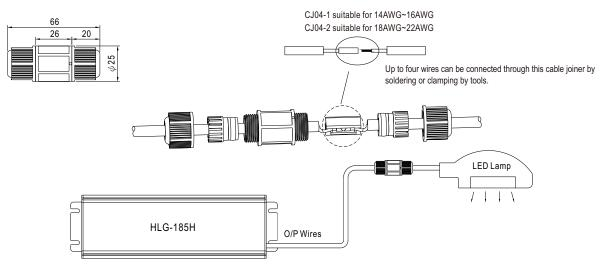


Size	Pin Configuration (Female)		
M12	00	000	
IVITZ	4-PIN	5-PIN	
	5A/PIN	5A/PIN	
Order No.	M12-04	M12-05	
Suitable Current	10A max.	10A max.	

Size	Pin Configuration (Female)		
M15	(o)		
IVITO	2-PIN		
	12A/PIN		
Order No.	M15-02		
Suitable Current	12A max.		

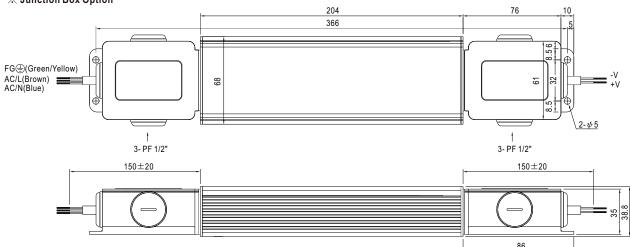


#### ※ Cable Joiner



© CJ04 cable joiner can be purchased independently for user's own assembly. MEAN WELL order No.: CJ04-1, CJ04-2.

#### **※ Junction Box Option**



 $\\ \bigcirc \ \, \text{Junction box option is available for A/Blank-Type. Please contact MEAW WELL for details.}$ 

### ■ INSTALLATION MANUAL

Please refer to : http://www.meanwell.com/manual.html