

LED Transformers Xi LED Transformer 250W 1-10V 24VDC

Product description

Philips fully-electronic constant voltage 1-10V LED Transformers are designed to operate dimmable 24VDC LED solutions used for linear accent lighting in general applications such as hotel rooms, restaurants and retail displays. These state-of-the-art drivers offer controllability via the 1-10V protocol. They are specifically designed to ensure the highest performance with maximum robustness combined with a long lifetime

Benefits

- SELV operating voltages, ensuring safety even if wiring or LED boards become damaged
- Energy savings through high efficiency
- Ultimate robustness, offering peace of mind and lower maintenance costs
- Easy to design-in and install
- Extremely slim design, enabling integration in narrow cabinets
- Long lifetime

Features

- · 1-10V control interface incl. dim to OFF
- Independent use for Insulation Class I and Class II applications
- Global approbations and certifications
- Stable output voltage
- Wide ambient temperature range
- Protection against overpower and overvoltage
- Output short-circuit shutdown feature with automatic restart

Applications

Retail display lighting, linear accent lighting and refrigerated display lighting

- Shelf lighting
- Cove lighting
- Facade accent lighting
- Coolers and freezers

Electrical input data

Specification item	Value	Unit	Condition
Rated input voltage range	220 240	Vac	Performance
Rated input voltage range	198 264	Vac	Operational safety
Rated input frequency	50 60	Hz	Performance
Rated input frequency	45 66	Hz	Operational safety
Rated input current	1.2	A	230Vac, @ rated output power
Rated input power	272	W	230Vac, @ rated output power
Power factor	0.99		230Vac, @ rated output power.
Total harmonic distortion	7.5	%	230Vac, @ rated output power.
Efficiency (typ)	92	%	230Vac, @ rated output power.

Electrical output data

Specification item	Value	Unit	Condition
Regulation method	Constant Voltage		Rated output voltage = 24VDC
Output voltage range	22.8 25.2	Vdc	@ output current range 5.2 10.42A
Output current range	0 10.42	Adc	
Output voltage ripple	< 240	mV _{pp}	
Rated output power	250	W	
Line regulation	< 1	%	
Load regulation	< 2	%	
Turn-on delay	< 0.5	s	With Fortimo LEDFlex 24VDC Strip
Output voltage rise time	≤ 50	ms	
Hold-up time	≥ 10	ms	

Electrical data controls input

Specification item	Value	Unit	Condition
Control method	1-10V (0-10V) dimming		0-10V, source current 0.1mA typical
	PWM dimming		PWM Signal dimming Duty: 0 99%. 0.25 2kHz Voltage amplitude: 3 10V
	Resistance dimming		0-100/N kilo-Ohm, N=driver quantity for synchronized dimming operation
Dimming range	1 100	%	Output duty:1%-100%,1.38kHz, incl. Dim-to-off

Logistical data

Specification item	Value
Product name	Xi LED Transformer 250W 1-10V 24VDC
EOC	692234191777600
Logistic code 12NC	9290 028 26280
Pieces per box	16

Wiring & Connections

Specification item	Value	Unit	Condition
Input wire cross-section	0.75 1.5 ⁽¹⁾ / 18 16	mm ² / AWG	Screw connection, solid and crimped wire
Input cable diameter	3.38.0	mm	
Input wire strip length	6 7	mm	
Output wire cross-section	0.75 1.5 ^{(1) (2)} / 18 16	mm ² / AWG	Screw connection, solid and crimped wire
Output cable diameter	3.3 8.0	mm	
Output wire strip length	6 7	mm	
Control wire cross-section	0.5 1.5 / 20 16	mm ² / AWG	Screw connection, solid and crimped wire
Control cable diameter	2.5 8.0	mm	
Control wire strip length	6 7	mm	
Maximum output cable length	1.0	m	CISPR15: between driver and LED module

(1) : Shown values apply to independent application. For CCC compliance: minimum wire cross section = 0.75mm²

(2) : Maximum output current / output wire cross section: < 6.75A / $0.75mm^2$ (18AWG); < 9A / $1.0mm^2$ (17AWG) and < 13.5A / $1.5mm^2$ (16AWG) Maximum connector fastening torque: 0.5Nm

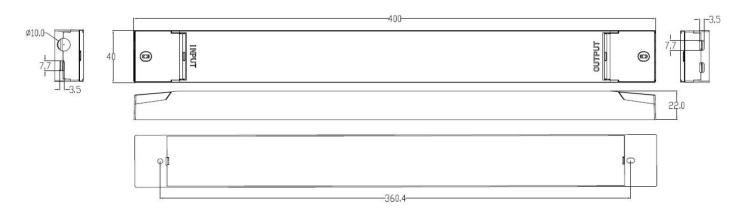


Insulation

Insulation (acc. IEC61347-1)	Mains	LED	1-10V
Mains		SELV (double)	Basic
LED	SELV (double)		Double
1-10V	Basic	Double	

Dimensions and weight

Specification item	Value	Unit	Condition
Length (A1)	400	mm	
Width (B1)	40	mm	
Height (C1)	22	mm	
Fixing hole distance (A2)	360.4	mm	Fixing hole diameter (D): 4.1mm
Weight	540	gram	



Operational temperatures and humidity

Specification item	Value	Unit	Condition
Driver ambient temperature	-25 +45	°C	At rated output power. Higher ambient temperature allowed as long as Tcase-max is not exceeded.
Tcase-min	-25	°C	
Tcase-max	+90	°C	Max. steady-state Tcase
Tcase-life	+80	°C	For rated driver lifetime
Maximum housing temperature	110	°C	In case of failure, inherent by design
Relative humidity	10 90	%	Non-condensing
Ingress Protection *	IP20		
Noise and hum	≤ 20	dB(A)	

*: The LED Transformer is primarily intended for independent use. It must not be exposed including but not limited to snow, water and ice or any other chemical agent which may have an adverse affect on driver operation and performance. Exposure may lead to driver failure. It is the luminaire manufacturer's / installer's responsibity to prevent exposure.

Storage temperature and humidity

Specification item	Value	Unit	Condition
Ambient temperature	-25 +80	°C	
Relative humidity	5 95	%	Non-condensing

Lifetime

Specification item	Value	Unit	Condition
Rated driver lifetime	50,000	hours	Tcase ≤ Tcase-life. Maximum failures = 10%. See graph.

Features

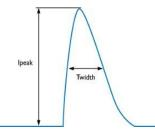
Specification item	Value	Remark	Condition
Open load protection	Yes		U _{out} (open circuit) = 26V max.
Short-circuit protection	Yes		Hiccup mode, automatic recovering
Overpower protection	Yes		Automatic recovering
Overheating protection	Yes		Automatic recovering
Hot wiring	Yes		
Suitable insulation class applications	1711		Per IEC60598

Certificates and standards

Specification item	Value
Approval marks	CE / ENEC / F / 110 / Double-insulated / Independent / SELV / MM / CCC / RCM

Inrush current

Specification item	Value	Unit	Condition
Inrush current I _{peak} (typ)	17.5	A	Input voltage 240Vac
Inrush current T _{width} (typ)	665	μs	Input voltage 240Vac, measured at 50% Ipeak
Max. recommended number of drivers	6	pcs	MCB 16A B type, mains impedance 200m Ω + 400 μ H



МСВ	Rating	
В	6A	37%
В	10A	63%
В	13A	81%
В	16A	100%
В	20A	125%
В	25A	156%
С	6A	63%
C C C C C D	10A	104%
С	13A	135%
С	16A	170%
С	20A	208%
С	25A	260%
D	6A	130%
D	10A	210%
D	13A	280%
D	16A	350%
D	20A	470%
D	25A	550%

* : please check that cable cross sectional area corresponds with MCB rating and type

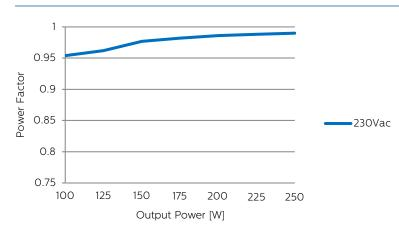
Touch current/protective conductor current

Specification item	Value	Unit	Condition
Touch / protective conductor current	< 0.7 / 0.5	mA _{peak} /mA _{rms}	Acc. IEC61347-1 at 240V/60Hz
			LED module contribution not included

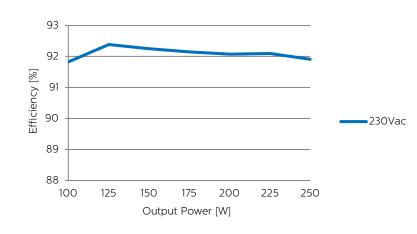
Surge immunity

Specification item	Value	Unit	Condition
Mains surge immunity (diff. mode)	2/ 1	kV / kA	L-N, acc. IEC61000-4-5, 2 Ohm, 1.2/50us, 8/20us
Mains surge immunity (comm. mode)	2	kV	L/N-PE/GND, acc. IEC61000-4-5, 12 Ohm, 1.2/50us, 8/20us
1-10V control surge immunity (diff. mode)	1 / 0.5	kV / kA	1-10V +/-, acc. IEC61000-4-5, 2 Ohm, 1.2/50us, 8/20us

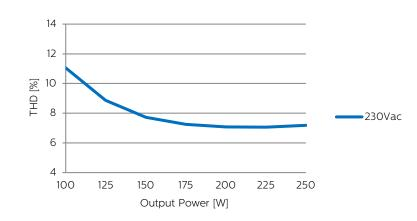
Power factor versus output power

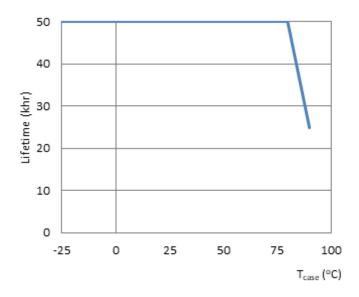


Driver efficiency versus output power

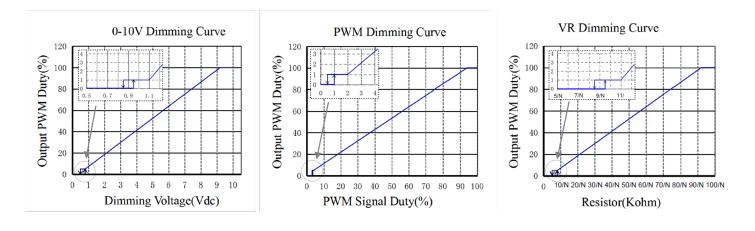


Input current THD versus output power





Driver output versus dimming voltage





©2020 Signify Holding, IBRS 10461, 5600 VB, NL. All rights reserved.

The information provided herein is subject to change without notice. Signify does not give any representation or warranty as to the accuracy or completeness of the information included herein and shall not be liable for any action in reliance thereon. The information presented in this document is not intended as any commercial offer and does not form part of any quotation or contract, unless otherwise agreed by Signify.

Philips and the Philips Shield Emblem are registered trademarks of Koninklijke Philips N.V. All other trademarks are owned by Signify Holding or their respective owners.

Date of release: July 22, 2020 v1 www.philips.com/oem